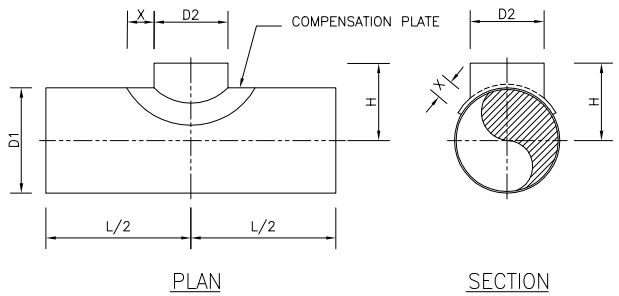

PLAIN ENDED TEE

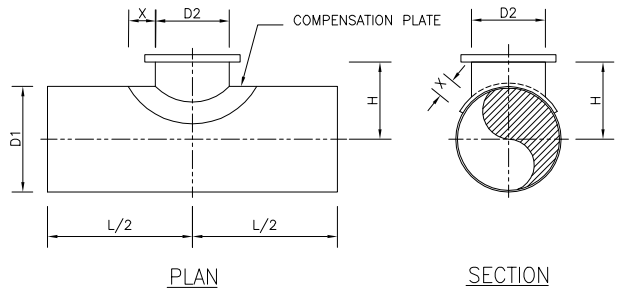

AIR VALVE TEE

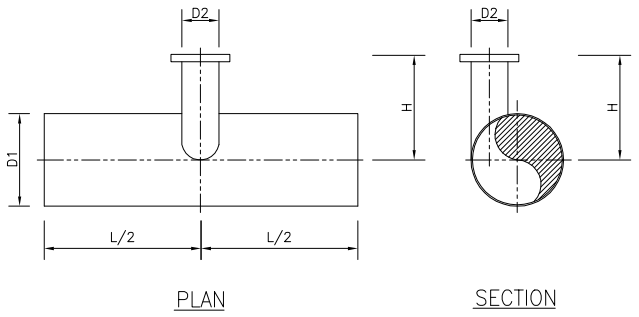

WASHOUT TEE

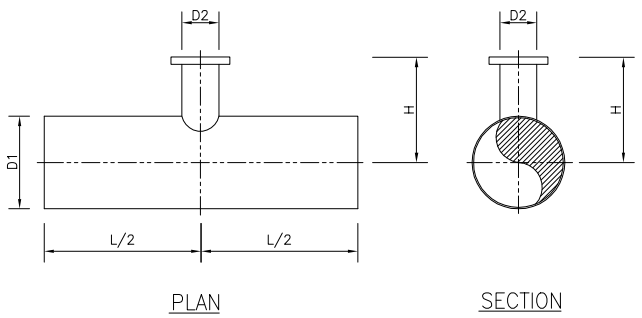

HYDRANT TEE

NOMINAL DIA. (mm)	BARREL OD D1 (mm)	BRANCH OD D2 (mm)	L (mm)	H (mm)	COMPENSATION PLATE	
					X (mm)	THICKNESS (mm)
100 x 100	114.3	114.3	540	260	–	–
150 x 100	168.3	114.3	580	290	–	–
150 x 150	168.3	168.3	580	290	–	–
200 x 100	219.1	114.3	740	310	–	–
200 x 150	219.1	168.3	740	310	–	–
200 x 200	219.1	219.1	740	310	–	–
250 x 100	273	114.3	820	310	–	–
250 x 150	273	168.3	820	300	–	–
250 x 210	273	219.1	820	340	–	–
250 x 250	273	273	820	390	–	–
300 x 100	323.9	114.3	900	370	–	–
300 x 150	323.9	168.3	900	370	–	–
300 x 200	323.9	219.1	900	420	–	–
300 x 250	323.9	273	900	420	–	–
300 x 300	323.9	323.9	900	420	–	–
350 x 100	355.6	114.3	1060	380	–	–
350 x 150	355.6	168.3	1060	380	–	–
350 x 200	355.6	219.1	1060	430	–	–
350 x 250	355.6	273	1060	430	–	–
350 x 300	355.6	323.9	1060	430	–	–
350 x 350	355.6	355.6	1060	480	–	–
400 x 100	406.4	114.3	1200	410	–	–
400 x 150	406.4	168.3	1200	410	–	–
400 x 200	406.4	219.1	1200	480	–	–
400 x 250	406.4	273	1200	480	–	–
400 x 300	406.4	323.9	1200	490	–	–
400 x 350	406.4	355.6	1200	510	–	–
400 x 400	406.4	406.4	1200	510	–	–
450 x 150	457	168.3	1200	430	–	–
450 x 200	457	219.1	1200	480	–	–
450 x 250	457	273	1200	480	–	–
450 x 300	457	323.9	1200	480	–	–
450 x 350	457	355.6	1200	530	–	–
450 x 400	457	406.4	1220	530	–	–
450 x 450	457	457	1380	530	–	–
500 x 150	506	168.3	1200	480	75	3.2
500 x 200	506	219.1	1200	510	75	3.2
500 x 250	506	273	1200	510	100	3.2
500 x 300	506	323.9	1200	510	125	3.2
500 x 350	506	355.6	1200	560	125	3.2
500 x 400	506	406.4	1220	560	150	3.2
500 x 450	506	457	1380	560	150	3.2
500 x 500	506	506	1530	560	175	3.2
600 x 150	610	168.3	1200	510	75	3.2
600 x 200	610	219.1	1200	560	75	3.2
600 x 250	610	273	1200	560	100	3.2
600 x 300	610	323.9	1200	560	125	3.2
600 x 350	610	355.6	1200	610	125	3.2
600 x 400	610	406.4	1220	610	150	3.2
600 x 450	610	457	1380	610	150	3.2
600 x 500	610	508	1530	610	175	3.2
600 x 600	610	610	1830	610	200	3.2

AIR VALVE TEE

NOMINAL DIA. (mm)	BARREL OD D1 (mm)	BRANCH OD D2 (mm)	L (mm)	H (mm)
100 x 50	114.3	60.3	750	210
150 x 50	168.3	60.3	750	240
200 x 50	219.1	60.3	750	260
250 x 50	273	60.3	820	290
300 x 50	323.9	60.3	900	320
400 x 50	406.4	88.9	1200	360
450 x 80	457	88.9	1200	380
500 x 80	506	88.9	1200	410

WASHOUT TEE

NOMINAL DIA. (mm)	BARREL OD D1 (mm)	BRANCH OD D2 (mm)	L (mm)	H (mm)
100 x 100	114.3	114.3	540	210
150 x 100	168.3	114.3	580	240
200 x 100	219.1	114.3	740	260
250 x 100	273	114.3	820	290
300 x 100	323.9	114.3	900	320
350 x 100	355.6	114.3	1060	330
400 x 100	406.4	114.3	1200	360
450 x 150	457	114.3	1200	380
500 x 150	506	114.3	1200	410
600 x 150	610	114.3	1200	470

HYDRANT TEE

NOMINAL DIA. (mm)	BARREL OD D1 (mm)	BRANCH OD D2 (mm)	L (mm)	H (mm)
150 x 100	168.3	114.3	560	240
200 x 100	219.1	114.3	740	280
250 x 100	273	114.3	820	290
300 x 100	323.9	114.3	900	320
350 x 100	355.6	114.3	1060	330
400 x 100	406.4	114.3	1200	360
450 x 100	457	114.3	1200	380
500 x 100	506	114.3	1200	410
600 x 100	610	114.3	1200	480

NOTE :

1. ALL DIMENSIONS ARE IN MILLIMETRE AND LEVELS ARE IN METRE UNLESS OTHERWISE STATED.

REV.	REVISED BY	DESCRIPTION	DATE

SAJ Holdings Sdn Bhd. (476718 - H)
Jalan Garuda, Larkin, P.O Box 262,
80350 Johor Bahru, Johor , Malaysia
T_+607 - 224 4040 F_+607 - 224 0033

1800-88-7474 sms 019-772 7474 www.saj.com.my customer.care@saj.com.my

PROJECT :

DRAWING TITLE :

DETAILS OF SCHEDULE OF M.S PIPES SPECIALS

DRAWN BY : MAZZ	DESIGNED : W.C
CHECKED : MFB	APPROVED : T.C
SCALE : NOT TO SCALE	DATE : DECEMBER 2013

DRAWING NO : SAJ/STD/DPS/01